

QuickBooks Online Foundations

Inflow Heating and Cooling





QuickBooks Online Foundations

presented by

(Your Name) (School)



(Address)



(Website)



(Email)



(Phone)

Standard Legal Notices



Copyright

Copyright 2022 Intuit, Inc.

All rights reserved

Intuit, Inc.

5601 Headquarters Drive

Plano, TX 75024

2022 Intuit, Inc. All rights reserved. Intuit, the Intuit logo, Intuit ProLine, Lacerte, ProAdvisor, ProSeries and QuickBooks, among others, are trademark or registered trademarks of Intuit, Inc. in the United States and other countries. Other Parties' marks are the property of their respective owners

Trademark Acknowledgments

The publications distributed by Intuit, Inc. are intended to assist accounting professionals, educators and students by providing current and accurate information. However, no assurance is given that the information is comprehensive in its coverage or that it is suitable in dealing with a particular situation. Accordingly, the information provided should not be relied upon as a substitute for independent research. Intuit, Inc. does not render any accounting, legal or other professional advice, nor does it have any responsibility for updating or revising any information presented herein. Intuit, Inc. cannot warrant the material contained herein will continue to be accurate nor that it is completely free of errors when published. Readers should verify statements before relying on them

QuickBooks® Online Foundations



Important Information about the Structure of this Training

Our QuickBooks Online Training is intended as the foundation for using QuickBooks® as a bookkeeping, business management and cash flow building tool. The material provides a critical basis for establishing bookkeeping best practices and ensuring accurate financial information.

Please ask questions throughout the presentation.

In addition to what you will learn today this manual is a post-training reference guide.

We are happy you are here and look forward to helping you master QuickBooks!

QuickBooks® Online Foundations



The most important reason to advance our knowledge of QuickBooks® and basic bookkeeping principles, whether you are a business owner or employee, is to improve business performance.

While we identify specific learning objectives at the beginning of each section,

3 overall objectives include:

- 1. Introduction to key features in QuickBooks Online and how they apply to best practice bookkeeping principles.
- How to effectively and efficiently use QuickBooks Online to manage daily bookkeeping tasks and develop an understanding of how the data is entered, processed and reviewed.
- How to customize QuickBooks Online to meet the specific needs of a business.

Why we teach Cash Flow with QuickBooks®

Business owners typically identify Cash Flow as their number one area of concern. QuickBooks Accounting Software, when utilized correctly, allows users to run Cash Flow projections and develop a Cash Flow management strategy to prevent shortfalls. This training will help participants develop a strong knowledge base of how to use QuickBooks reports to manage a business and build cash flow.

The foundation of business success is in the daily use of accurate, real-time financial

data. "What we measure, we manage; what we manage, we improve."



It is important to focus on the areas of our business that contribute most to profitability. QuickBooks helps us quickly identify areas of focus if we know where to look.


The 80/20 rule, the 'Pareto Principle', is a powerful concept that consistently rings true.

In most cases, 20% of our customers generate 80% of our net profit. At the same time, 20% of the goo revenue, etc. You get the idea.

The most important aspect of accurate financial data is the action plan it creates.

By generating daily reports that uncover the best customers, jobs, services, or products, you will soon see how you can refocus internal efforts on high value work.

Accurate real-time data with one click access to reports, is an enormous benefit of using QuickBooks® Online the 'right-way'.



<u>Section 1 – Getting Started</u> 12

Objectives 13

Features 14

Subscriptions 18 Student Setup 20

About Inflow Heating and Cooling 25

Navigation 28 Practice Test 39

Case Study Activities 40

Section 2 - Set Up Your New QuickBooks® Online Company 42

Objectives 43

Account and Settings 44

Manage Users 63

Lists 67

Chart of Accounts 70

Practice Test 79

Case Study Activities 80


Section 3 - Classes, Locations & Tags 97 97

Objectives 98


Class Tracking 100 Location Tracking 103

Tag Tracking 106 Practice Test 112

Case Study Activities 113



Section 4 - Sales Tax 115		
Objectives 116 Sales Tax Set Up 118 Sales Tax Center 121 Sales Tax Reports 125 Sales Tax Filing 126 Practice Test 127 Case Study Activities	128	
Section 5 - Products and Service	<u>es</u>	129
Objectives 130 Products and Services Li Products and Services Ty Products and Services R Practice Test 143 Case Study Activities	/pes	134 142
Section 6 - Sub-customers vs P	<u>rojects</u>	147
Objectives 148 Sub-customers 149 Projects 151 Practice Test 156 Case Study Activities	157	
Case Glady / lettvittes	157	
Section 7 – Beginning Balances	-	



Section 8 – Accounts Payable (A/P) 168

Objectives 169

Vendor Center 171

Contractors 175

1099s 176

Expenses 180

Checks 181

Bills 182

Pay Bills 183

Vendor Credits 184

Apply Vendor Credits 185

A/P Reports 186

Intro to Inventory 187

Purchase Orders 188

Practice Test 193

Case Study Activities 194

Section 9 – Accounts Receivable (A/R) 214

Objectives 215

Customer Center 217

Sales Receipts 225

Bank Deposits 227

Estimates 228

Invoices 229

Progress Invoicing 231

Receive Payments 233

Credit Memos 235

Apply Credits 236

Refund Receipts 237

Sales and A/R Reports 238

Statements 240

Practice Test 242

Case Study Activities 243



Section 10 – Managing Inventory 277

Objectives 278
Inventory Tracking
279
Inventory Adjustments
280
Inventory Reports 282
Practice Test
283
Case Study Activities
284


Section 11 - Payroll 286

Objectives 287
Payroll Setup289
Workers Compensation 290
Wage Garnishments 291
Run Payroll 292
Payroll Taxes 293
Payroll Tax Forms 295
Payroll Reports 296
Case Study Activities 297

Section 12 – Banking 298

Objectives 299
Connect Accounts 301
Banking 303
Transfers 312
Reconcile Accounts 313
Practice Test 317
Case Study Activities

318



Section 13 – Budgeting 335

Objectives 336

Creating a Budget 338 Budget Reports 342

Practice Test 343

Case Study Activities 344

Section 14 - Final Review 345

Objectives 346

Custom Reports 347

Inflow Heating and Cooling Final Review 364

Appendices

Appendix A – Additional Features 380

<u>Appendix B – Glossary of Terms & Keyboard Shortcuts</u> 384

Appendix C - Resources 389